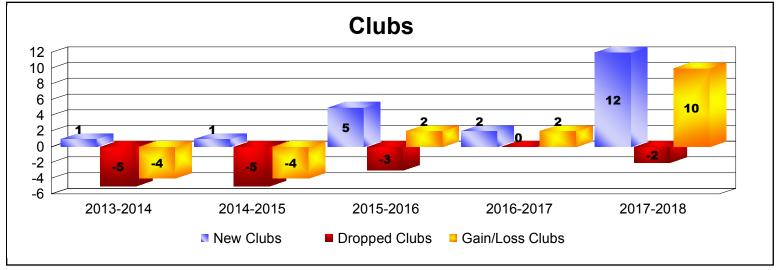
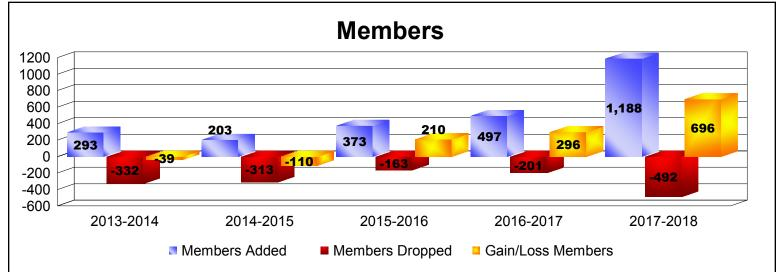
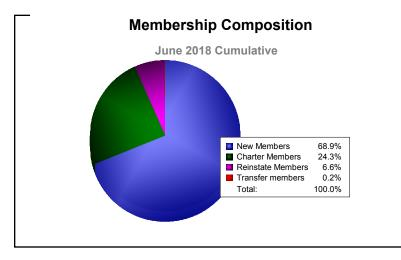
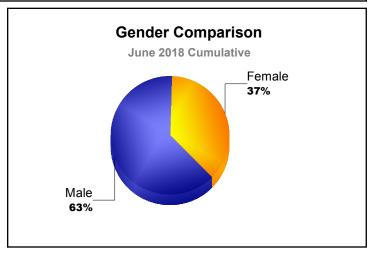
District 321B2 As of June 2018 Cumulative

Year	New Clubs	Dropped Clubs	Gain/ Loss Clubs	New Members	Charter Members	Reinstate Members	Transfer Members	Total Member Added	Total Members Dropped	Gain/ Loss Members
2013-2014	1	-5	-4	80	106	106	1	293	-332	-39
2014-2015	1	-5	-4	113	53	28	9	203	-313	-110
2015-2016	5	-3	2	142	219	12	0	373	-163	210
2016-2017	2	0	2	406	69	18	4	497	-201	296
2017-2018	12	-2	10	819	289	78	2	1188	-492	696
Average	4	-3	1	312	147	48	3	511	-300	211









MBR0065 Page 1 of 1 8/27/2018 9:23:20AM